

Sentinel LCT

Panametrics ultrasonic flowmeter for liquid custody transfer measurement

Benefits

- Extremely reliable and highly accurate flowmeter, designed specifically for custody transfer measurements.
- Viscosity independent. Measurement accuracy will not be affected by a change in viscosity or density.
- Fully welded construction with no moving parts.
 No filters or strainers required.
- Full bore design, zero pressure drop.
- Robust Path Configuration™ through extensive use of CFD (Computational Fluid Dynamics).
- Optionally built-in flow computer for API MPMS 11.1 corrections for temperature and pressure.

Applications

- Liquid custody transfer measurement
- · Allocation measurement
- · Pipeline leak detection
- Crude oil and refined products
- High temperature flow
- · Cryogenic flow
- · Any liquid flow needing high accuracy and precision



Custody transfer flow measurement from panametrics

Panametrics introduces Sentinel LCT, a new addition to our series of advanced ultrasonic flowmeters. Sentinel LCT demonstrates new levels of performance and accuracy, reacts to changes in flow rate with incredible speed and is based on proven technology. Sentinel LCT is designed specifically for the custody transfer measurement of crude oil and other liquid refined products and requirements. Please contact Panametrics for details.

It's all about reliability

The design philosophy behind Sentinel LCT was simple; build a flowmeter that combined absolute reliability with the highest accuracy. Using ultrasonic technology was the first choice; with no moving parts the meter will not suffer from any mechanical wear or tear. Using a fully welded construction without any gaskets or threaded connections was another choice; there is simply nothing in the meter's geometry that can change to allow th meter to drift.

Robust Path Configuration™

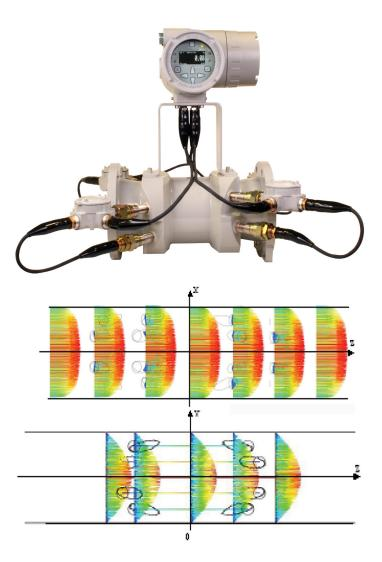
Before Sentinel LCT was ever tested on a calibration loop, the meter was already extensively tested in the virtual world. Computational Fluid Dynamics (CFD) was used to simulate different path configurations under different flow scenarios.

CFD allowed us to test different ultrasonic path configurations under a number of different flow scenarios, from laminar flows that are typically seen in very heavy crudes to highly turbulent flows that are seen in gasoline and LPG applications. Only after CFD simulation provided the optimal path configuration, was the Sentinel LCT tested in a calibration loop to prove the CFD results.

Testing on different viscosity oil products proved the CFD analysis to be right. Sentinel LCT easily met the targeted 0.15% accuracy.

A true multi-viscosity flowmeter

Starting with a meter that already has minimal sensitivity to viscosity changes, Sentinel LCT uses a number of proprietary algorithms to even further reduce the viscosity effects. As a result, Sentinel LCT is a true multi-viscosity meter, meaning no prover run or change of settings is required when the viscosity changes. The meter stays within 0.15% accuracy over the whole range between minimum and maximum viscosity, using only one calibration curve.



CFD analysis of the ultrasonic port effects. The top graph shows the effect under turbulent flow, the bottom graph under laminar flow conditions. Also not the different flow profiles under these conditions.

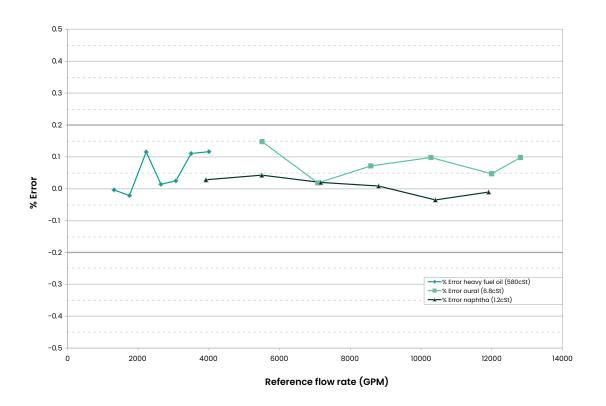
Maintenance free

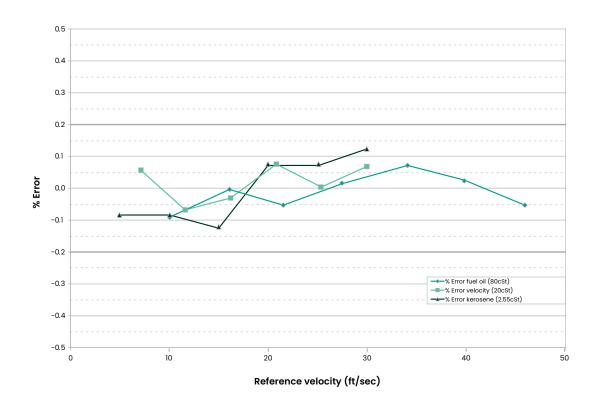
Not only does the meter lack any mechanical parts that require maintenance, the meter also does not require any filter or strainers. Inspecting and replacing clogged filters is not required, simply because they are not there. Theoretically the meter does not even require any recalibrations; however, local legal requirements might require differently.

No pressure drop

Due to the unique ultrasonic path configuration, the flowmeter design does not have any diameter reductions. This means the design is completely full bore in the same diameter as your pipeline. As a result the pressure drop over the meter is simply equal to a section of pipe with the same length.

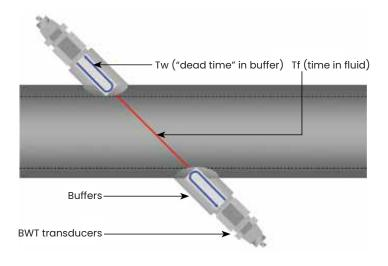
24" Sentinel LCT combined performance results: NMi witnessed results for OIML R117-1 certification at SPSE





Active Temperature Compensation™

Ultrasonic flowmeters use transit time to determine the liquid or gas flow in a pipeline. Measured transit time consists not only of the time the ultrasonic signal spends in a fluid, but also of a portion of "dead time," being the time that the electrical signal is converted into an acoustical signal and the time the acoustic signal travels inside the transducer. To allow for the utmost accuracy, Sentinel LCT uses pulse echo to actively measure the dead time. By sending a pulse and measuring its reflection, the dead time is measured in real time rather than using a preset value. As a result of this Panametrics invention, Sentinel LCT maintains custody transfer accuracy as process temperature conditions dynamically change.



Built-in flow computer

Optionally the Sentinel SEN898 electronics have a built-in flow computer that allows for temperature, pressure and density corrections according to API MPMS 11.1. By connecting an external pressure, temperature and, if required, density measurement, all API corrections are done inside the SEN898 electronics, reducing the need for an external flow computer.

One-time calibration

The Sentinel LCT requires a single calibration event (multi-viscosity or water, depending on the application) to work over the entire user flow range without the need for frequent calibration checks or prover runs.

There is no need for recalibration when replacing sensors or electronics. NMI tested and certified that the Sentinel LCT maintains custody transfer accuracy and calibration integrity after component exchanges!

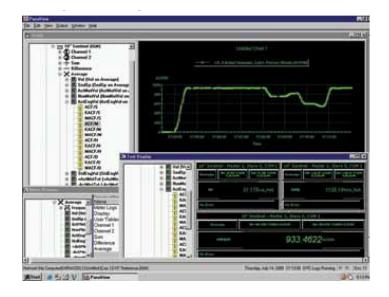


Advanced electronics

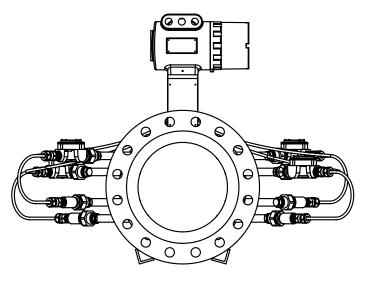
Sentinel LCT has advanced digital signal processors that pack significant power in a simple package. Several output options are standard. The electonics can be mounted on the flowcell section or up to 300 feet away. Cable connections can easily be accessed, even when the meter has been mounted to a wall. HART is standard on all meters. Local diagnostics can be done via magnetic contacts through the glass, or by using the USB connection and our PanaView™ software.

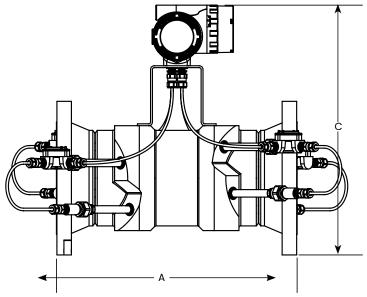
PanaView[™] for diagnostics

PanaView software facilitates communication between a PC and the Sentinel LCT flowmeter. This software monitors the Sentinel flowmeter to provide a secure and comprehensive check on the meter configuration with a full audit trail. It also allows live flow readings and tracking of flow diagnostics.



Dimensions and weights

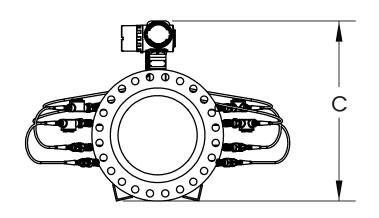


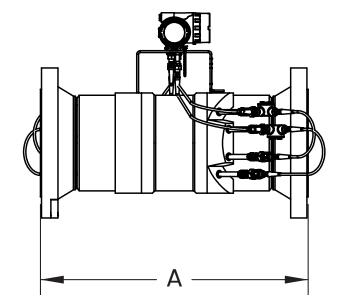


Dimensions and weights in English units								
Diameter	Flange	A (in)	C (in)	Weight (lb)				
	150#	20	23.49	149				
4	300#	20	23.99	176				
	600\$	20	23.99 176 24.36 200 2 25.76 209 4 26.51 265 3 27.26 338 6 27.59 268 3 28.34 343 3 29.09 452 3 29.84 367 2 31.84 739 2 33.34 681 3 34.09 957 3 35.09 1079 3 35.46 1339 3 37.84 1348 2 37.84 1056 3 39.34 1527	200				
6	150#	22	25.76	209				
	300#	24	26.51	265				
	600\$	26	27.26	338				
	150#	26	27.59	268				
8	300#	28	28.34	343				
	600\$	30	29.09 452 29.84 367 30.59 487 31.84 739 32.59 478 33.34 681 34.09 957					
	150#	28	29.84	367				
10	300#	30	30.59	487				
	600\$	32	31.84	739				
	150#	30	32.59	478				
12	300#	32	33.34	681				
	600\$	36	34.09	957				
	150#	36	34.09	790				
14	300#	38	35.09	1079				
	600\$	40	8 35.09 1079	1339				
	150#	38	36.84	989				
16	300#	40	37.84	1348				
	600\$	42	24.36 200 25.76 208 26.51 268 27.26 338 27.59 268 28.34 343 29.09 452 29.84 367 30.59 487 31.84 738 32.59 478 33.34 68 34.09 957 35.09 1079 35.46 1338 36.84 989 37.84 1344 38.59 1770 37.84 1050 39.34 152 39.96 207 41.25 142 42.75 2120 43.50 2819 49.59 294	1770				
	150#	38	37.84	1056				
18	300#	40	39.34	1527				
	600\$	44	39.96	2076				
	150#	46	41.25	1424				
20	300#	48	42.75	2120				
	600\$	50	43.50	2819				
	150#	48	44.59	1990				
24	300#	50	49.59	2947				
	600#	52	47.09	3946				

Dimensions and weights in metric units							
Diameter	Flange	A (mm)	C (mm)	Weight (kg)			
	150#	508	597	68			
4	300#	508	609	80			
	600\$	508	619	91			
	150#	559	654	95			
6	300#	610	673	120			
	600\$	660	692	153			
	150#	660	701	122			
8	300#	711	720	156			
	600\$	762	739 2 758 1 777 2 809 3 828 2 847 3 866 2 866 3 891 2	205			
	150#	711	758	166			
10	300#	762	777	221			
	600\$	813	809	335			
	150#	762	828	217			
12	300#	813	847	309			
	600\$	914	866	434			
	150#	914	866	358			
14	300#	965	891	489			
	600\$	1016	673 12 692 18 701 12 700 18 720 18 739 2 758 16 777 2 809 3 828 2 847 3 866 4 866 3 891 4 901 6 936 4 961 6 980 8 961 4 999 6 1015 99 1048 6 1086 9 1105 12	607			
	150#	965	936	449			
16	300#	965 891 1016 901 965 936 1016 961	611				
	600\$	1067	980	803			
	150#	965	961	479			
18	300#	1016	999	693			
	600\$		942				
	150#	1168	1048	646			
20	300#	1219	1086	962			
	600\$	1270	1105	1280			
	150#	1219	1133	903			
24	300#	1270	1183	1337			
	600#	1321	1196	1790			

Dimensions and weights: single plane





Weights are based on carbon steel spool and stainless steel enclosure.

Diameter, Inches	Flange		Α		В	Weight	
		in	mm	in	mm	lb	mm
12	150#	30	762	33.59	853	476	216
	300#	32	813	34.34	872	685	310
	600\$	36	914	35.09	891	1010	458
	150#	36	914	34.84	885	740	336
14	300#	38	965	35.84	910	1080	490
	600\$	40	1016	36.21	920	1217	552
	150#	38	965	37.64	948	843	382
16	300#	40	1016	38.34	974	1257	570
	600\$	42	1067	39.09	993	1680	762
	150#	38	965	38.84	986	843	382
18	300#	40	1016	40.34	1025	1572	713
	600\$	44	1118	40.96	1040	2116	960
	150#	46	1168	41.34	1050	1292	586
20	300#	48	1219	42.84	1088	1588	720
	600\$	50	1270	43.59	1107	1899	861
	150#	48	1219	35.59	1158	1908	866
24	300#	50	1270	47.59	1207	2932	1330
	600\$	52	1321	48.09	1221	3476	1577
28	150#	56	1422	49.29	1252	876	398
28	300#	56	1422	51.41	1306	1858	843
30	150#	60	1524	51.41	1306	1858	843
30	300#	60	1524	53.54	1360	2130	970
32	150#	64	1626	53.92	1369	1300	590
32	300#	64	1626	55.67	1414	2400	1090
36	150#	70	1778	58.05	1474	2180	990
30	300#	70	1778	60.05	1525	3750	1700

Specifications

Operation and performance

Sentinel LCT has been designed to meet the OIML R117-1, MID MI-005 and API MPMS 5.8 requirements.

Fluid types

Liquid hydrocarbons, crude and refined products, other liquids

Flow measurement

Correlation transit time mode

Accuracy

< \pm 0.15% of measured volume for flow rates between 1 and 33 ft/s (0.3 and 10 m/s) (Extended range available upon request)

Repeatability

±0.02%

Uncertainty

< ± 0.027% according to API MPMS 5.8

Zero stability

< 0.003 ft/s (0.0009 m/s)

Viscosity range

0 to 6600 cSt

Consult factory for higher viscosity numbers

Reynolds range

> Re 5,000, consult factory for lower Reynolds numbers

Process temperature

- -40°to +120°C (-40° to +248°F) standard
- -200° to +120°C (-328° to +248°F) LNG
- -200° to +600°C (-328° to +1112°F) extended range—consult factory

Ambient temperature

-40° to +60°C (-40° to 140°F) (Up to 85°C for short exposures)

Storage temperature

-40° to +80°C (-40° to +176°F)

Meter body

Path configuration

Four path Robust Path Configuration™

Meter body materials

- Carbon steel A105/A350LF2
- Stainless steel A182, Gr 304/304L
- · Stainless steel A182, Gr 316/316L

Others on request.

Pipe sizes

4 in (100 mm) to 36 in (900 mm)

Others on request.

Flange ratings

- 150 #
- 300 #
- 600 #

Others on request.

Pipe schedules

- 40S
- STD
- · 80S
- XS

Others on request.

PED compliance

PED Cat III, module H

Installation requirement

Meter must be installed with 20D straight piping upstream and 5D straight piping downstream Inlet and outlet piping shall match the meter ID within 1%. In case 20D inlet cannot be mounted, a 10D inlet with CPA plate flow conditioner is recommended.

Pressure, temperature and density connections must be located in the downstream piping. The 20D upstream piping (or 10D with flow conditioner) must be free of items that could disturb the flow profile.

Electronics

Electronics enclosure material

Epoxy coated aluminium Stainless steel A351, Gr 316/316L (optional)

Dimension

- Weight: 25 lb (11.33 kg) (45 lb for SS option)
- Size (lxhxd): 13 x 11 x 9 in (33 x 28 x 23 cm)

Environmental protection

IP66

Power supply

- 100 to 240 VAC
- 12 to 32 VDC

Power consumption

7 watt

Display

High contrast 128 x 64 pixel graphical display with LED illumination.

Outputs

- Two frequency/pulse outputs optically isolated from DC
- · Two alarm relays
- One 4/20 mA output with HART

Inputs

Two 4/20 mA and one 100 ohm RTD input for density, pressure and temperature input (option). Three 4/20 mA inputs for density, pressure and temperature input (option).

Digital interfaces

- HART over 4/20 mA output
- PanaLink over RS232/485/USB
- Modbus over RS232/485 (option)

Typical certified flow ranges - extended velocity ranges available

Nominal Diameter		0.3 m/s	10 m/s	0.3 m/s	10 m/s	0.3 m/s	10 m/s
		1.0 ft/s	33 ft/s	1.0 ft/s	33 ft/s	1.0 ft/s	33 ft/s
in	mm	(m³/h)	(m³/h)	(GРМ)	(GРМ)	(BBL/h)	(BBL/h)
4	100	10	340	44	1500	63	2100
6	150	20	940	86	940	123	5900
8	200	35	1500	152	6600	217	9440
10	250	54	2050	238	9030	340	12900
12	300	77	2550	340	11200	480	16000
14	350	110	3500	470	15400	670	22000
16	400	140	4550	610	20000	870	28600
18	450	170	5750	770	25300	1100	36200
20	500	220	7100	950	31300	1350	44700
24	600	300	9900	1320	43600	1890	62300
26	650	370	12100	1600	53200	2300	76000
28	700	430	14000	1900	62000	2670	88000
30	750	490	16100	2150	71000	3100	101000
34	850	630	20700	2800	91000	3950	130000
36	900	700	23200	3100	102000	4400	145800

Typical flow rates for 0.3 m (1 ft.) per second and 10 m (33 ft.) per second are listed above. The Sentinel LCT is a full bore meter and the flow range is a function of the pipe and not the meter itself.

Flow computer functionality

Integrated flow computer with full P and T volume corrections according to API 11.1

Hazardous area certifications

- USA/Canada: Class 1, Div 1, Groups B, C, & D
- Europe: ATEX II 2 G Ex de IIC (Ex d IIC as option)
- IEC Ex: Ex de IIC (Ex d IIC as option)

CE compliance

2004/108/EC EMC Directive 2006/95/EC LVD

Custody transfer approvals

USA

Compliant with API MPMS 5.8

Europe

WELMEC Guide 8.8 under the MID.

Rest of world

OIML R117-1 by NMi (TC7595 Evaluation Cert).

Local country specific type approvals available. The custody transfer approvals are valid for the flowmeter only. These approvals are not applicable for the built-in flow computer.

Panametrics, a Baker Hughes Business, provides solutions in the toughest applications and environments for moisture, oxygen, liquid and gas flow measurement. Experts in flare management, Panametrics technology also reduces flare emissions and optimizes performance.

With a reach that extends across the globe, Panametrics' critical measurement solutions and flare emissions management are enabling customers to drive efficiency and achieve carbon reduction targets across critical industries including: Oil & Gas; Energy; Healthcare; Water and Wastewater; Chemical Processing; Food & Beverage and many others.

Join the conversation and follow us on LinkedIN linkedin.com/company/panametricscompany

